

Superconductivity Induced by Longitudinal Ferromagnetic Fluctuations in UCoGe

T. Hattori, ^{1,*} Y. Ihara, ^{1,†} Y. Nakai, ^{1,2,‡} K. Ishida, ^{1,2} Y. Tada, ^{1,§} S. Fujimoto, ¹ N. Kawakami, ¹ E. Osaki, ³ K. Deguchi, ³ N. K. Sato, ³ and I. Satoh ⁴

¹Department of Physics, Graduate School of Science, Kyoto University, Kyoto 606-8502, Japan

²TRIP, JST, Sanban-cho Building, 5, Sanban-cho, Chiyoda, Tokyo 102-0075, Japan

³Department of Physics, Graduate School of Science, Nagoya University, Nagoya 464-8602, Japan

⁴Institute for Materials Research, Tohoku University, Sendai 980-8577, Japan

(Received 3 October 2011; published 6 February 2012)

From detailed angle-resolved NMR and Meissner measurements on a ferromagnetic (FM) superconductor UCoGe ($T_{\rm Curie} \sim 2.5$ K and $T_{\rm SC} \sim 0.6$ K), we show that superconductivity in UCoGe is tightly coupled with longitudinal FM spin fluctuations along the c axis. We found that magnetic fields along the c axis ($H \parallel c$) strongly suppress the FM fluctuations and that the superconductivity is observed in the limited magnetic-field region where the longitudinal FM spin fluctuations are active. These results, combined with model calculations, strongly suggest that the longitudinal FM spin fluctuations tuned by $H \parallel c$ induce the unique spin-triplet superconductivity in UCoGe. This is the first clear example that FM fluctuations are intimately related with superconductivity.

DOI: 10.1103/PhysRevLett.108.066403 PACS numbers: 71.27.+a, 74.25.nj, 75.30.Gw

The discovery of superconductivity in ferromagnetic (FM) UGe₂ opened up a new paradigm of superconductivity [1,2], since most unconventional superconductivity has been discovered in the vicinity of an antiferromagnetic phase [3]. From the theoretical point of view, in an itinerant FM superconductor with the presence of a large energy splitting between the majority and minority spin Fermi surfaces, exotic spin-triplet superconductivity is anticipated, in which pairing is between parallel spins within each spin Fermi surface. In addition, it has been argued that critical FM fluctuations near a quantum phase transition could mediate spin-triplet superconductivity [4]. However, there have been no experimental results indicating a relationship between FM fluctuations and superconductivity.

Among the FM superconductors discovered so far, UCoGe is one of the most readily explored experimentally because of its high superconducting (SC) transition temperature (T_{SC}) and low Curie temperature (T_{Curie}) at ambient pressure [5]. Microscopic measurements have shown that superconductivity occurs within the FM region, resulting in the microscopic coexistence of ferromagnetism and superconductivity [6,7]. Studies of the SC upper critical field (H_{c2}) and its angle dependence along each crystalline axis have reported remarkable enigmatic behavior [8,9]: superconductivity survives far beyond the Pauli-limiting field along the a and b axes, whereas H_{c2} for fields along the c direction (H_{c2}^c) is as small as 0.5 T. Colossal H_{c2} for fields along the a and b axes seems to suggest spin-triplet pairing. In addition, a steep angle dependence of H_{c2} was reported when the field was tilted slightly from the a axis toward the c axis [9]. The observed characteristic H_{c2} behavior is one of the mysterious features of SC UCoGe, and its origin can be related to the mechanism of the superconductivity.

Unlike the three-dimensional crystal structure, magnetic properties are strongly anisotropic [8]. The magnetization has Ising-like anisotropy, with the c axis as a magnetic easy axis, and direction-dependent nuclear-spin lattice relaxation rate $(1/T_1)$ measurements on a single crystalline sample have revealed the magnetic fluctuations in UCoGe to be Ising-type FM ones along the c axis (longitudinal FM spin fluctuations) [10]. Here, we report from precise angle-resolved $1/T_1$ and H_{c2} measurements how the longitudinal FM spin fluctuations are sensitively affected by the fields along the c axis (H^c) and are linked with the superconductivity. In addition, with the aid of model calculations, we unveil the role of the FM fluctuations as pairing glue in this compound, concomitantly resolving the abovementioned puzzle of H_{c2} .

A single crystal of UCoGe was grown by the Czochralski pulling method in a tetra-arc furnace under high-purity argon. A $1.65 \times 1.65 \times 1.89$ mm³ sample with a mass of 55.8 mg was cut by spark erosion from the single crystalline ingot. The FM transition temperature T_{Curie} was evaluated to be 2.55 ± 0.1 K from the Arrot plots, and onset and midpoint SC transition temperatures were determined from ac susceptibility as 0.70 and 0.57 K, respectively. Clear anomalies in the specific heat were observed at T_{Curie} and T_{SC} , confirming that two anomalies are the bulk transitions. Resistivity along each direction was measured and is shown in Fig. 1. The sample showed a large residual resistivity ratio of approximately 30 along the b axis. The temperature dependence below 2 K is approximately expressed as $\rho(T) = \rho_0 + AT^2$, as shown in the inset. From the anisotropy of the A coefficient, the mass anisotropy is estimated as $m_c^*/m_b^* \sim 1.65$ using a relation of $m^* \propto \sqrt{A}$. It is worth noting that a huge ratio of H_{c2}^a to

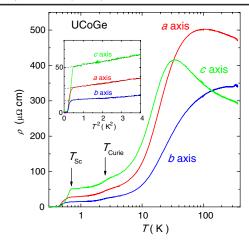


FIG. 1 (color online). Temperature dependence of resistivity along each axis in the single-crystal UCoGe. The inset shows the plot of the resistivity against T^2 below 2 K.

 H_{c2}^c ($H_{c2}^a/H_{c2}^c > 20$) cannot be explained by the anisotropy of the conduction-electron mass.

Low-energy magnetic fluctuations are sensitively probed by $1/T_1$ measurements. The single crystal was aligned such that external fields were applied within the bc plane, and θ is defined as the angle between the applied field and the b axis. We used a split-coil superconducting magnet with a single-axis rotator. NMR spectra for fields along three crystal axes and the locus of NMR peaks when the field is rotated in the ab and bc plane were already shown in the literature [11]. When a nucleus with a spin larger than unity sits at a position where the electric field gradient (EFG) is finite, the nuclear quadrupole interaction splits the NMR spectrum. Since the EFG parameters for the Co site have been determined from the previous ⁵⁹Co nuclear quadrupole resonance (NQR)/NMR experiments [7,10] (the quadrupole interaction of 2.85 MHz \sim 0.28 T and the direction of the maximum EFG principal axis of 10° from the a axis in the ac plane), we can check θ from the quadrupole-split NMR spectrum. The angle-dependent NMR spectra are well-simulated by these EFG parameters [11].

When $1/T_1$ is measured in an external magnetic field far exceeding the electric quadrupole interaction ($\mu_0 H \gg 0.28$ T), the direction of the field is regarded as the quantization axis for nuclear spins. In these conditions, the nuclear spins are relaxed by transverse components of local hyperfine-field fluctuations at the nuclear site, which are produced by electron spins. Thus, $1/T_1$ measured in a field along the α direction is written in terms of fluctuating hyperfine fields along the β and γ directions as

$$\frac{1}{T_1^{\alpha}} \propto \langle (\delta H^{\beta})^2 \rangle + \langle (\delta H^{\gamma})^2 \rangle, \tag{1}$$

where the α , β , and γ directions are mutually orthogonal.

The angle dependence of $1/T_1$ is measured at the central peak in each spectrum. The recovery curves $R(t) = 1 - m(t)/m(\infty)$ of the nuclear magnetization m(t), which is the nuclear magnetization at a time t after a saturation pulse, can be fitted by the theoretical function for I = 7/2 with a single component throughout the measured field and temperature range. Thus, the electronic state is considered to be homogeneous in the whole region, and reliable $1/T_1$ values were obtained.

As shown in Fig. 2(a), $1/T_1$ along the a and b axes, which is much larger than $1/T_1$ along the c axis due to the Ising-type anisotropy, shows a broad peak around 4 K due to the FM critical fluctuations. That the peak temperature is slightly higher than T_{Curie} is conceivably due to a slight misalignment, since the peak is suppressed and shifts to higher temperatures when the external field is inclined by 3° away from the b axis. The anisotropy of $1/T_1$ is largest around the peak temperature and extremely sensitive to the field angle. Figure 2(b) shows the angle dependence of $1/T_1$ [1/ T_1 (θ)] measured at 20, 4.2, and 1.7 K. For magnetic fields in the bc plane, $1/T_1$ (θ) is expressed as

$$\frac{1}{T_1}(\theta) = \frac{1}{T_1^b} \cos^2 \theta + \frac{1}{T_1^c} \sin^2 \theta.$$
 (2)

This equation can fully explain the smooth variation at 20 K but not the sharp angle dependence observed at 4.2 and 1.7 K, which shows a cusp centered at $\theta = 0^{\circ}$. The steep angle dependence of $1/T_1$ is a characteristic feature of the FM fluctuations at low temperatures.

To further examine this behavior, the angle dependence of $1/T_1$ was measured at 1.7 K under three different applied fields ($\mu_0 H \gg 0.28$ T). Although the cusp in $1/T_1$ versus angle becomes sharper with increasing H, as

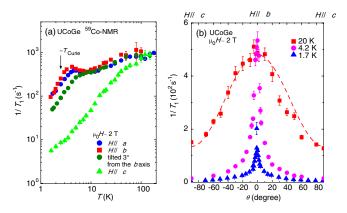


FIG. 2 (color online). (a) Temperature dependence of $1/T_1$ measured in fields along the three crystal axes under ~ 2 T and tilted by 3 degrees from the b axis. The broad peak in $1/T_1$, ascribed to the FM anomaly, is strongly suppressed when the magnetic field is tilted by 3 degrees. (b) Angle dependence of $1/T_1$ in the bc plane at 20, 4.2, and 1.7 K under ~ 2 T. The angle dependence at 20 K can be consistently explained by Eq. (2), while these at 4.2 and 1.7 K cannot, indicative of the strong suppression of $1/T_1$ by H^c .

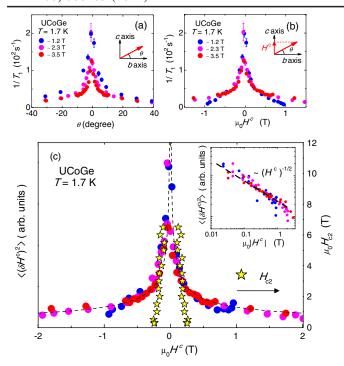


FIG. 3 (color online). Angle dependence of $1/T_1$ in the bc plane measured in three different magnetic fields at 1.7 K. (b) Plot of the $1/T_1$ against H^c . The $1/T_1$ data collapse onto a single curve when plotted against H^c . (c) H^c dependence of magnetic fluctuations along the c axis $\langle (\delta H^c)^2 \rangle$ at 1.7 K, extracted using Eq. (3). H_{c2} data are plotted against $H^c = H_{c2} \sin\theta$. Inset: plot of $\langle (\delta H^c)^2 \rangle$ against $|H^c|$. The relation of $\langle (\delta H^c)^2 \rangle \propto 1/\sqrt{H^c}$ is shown by dashed lines in (c).

shown in Fig. 3(a), the $1/T_1$ data collapse onto a single curve if $1/T_1$ is plotted against the c-axis component of H ($H^c = H \sin \theta$), as seen in Fig. 3(b). This unambiguously identifies H^c as a relevant parameter for the longitudinal FM fluctuations. It is worth noting that the steep angle dependence of $1/T_1$ is observed even at $1.7 \text{ K} < T_{\text{Curie}}$, indicating that the characteristic FM fluctuations survive in the FM ordered state. From the angle-resolved $1/T_1$ measurement, the H^c dependence of the longitudinal FM fluctuations along the c axis $\langle (\delta H^c)^2 \rangle$ can be extracted from $1/T_1(\theta)$ and $1/T_1^c$ by combining Eqs. (1) and (2) on the assumption that the magnetic fluctuations in the ab plane are isotropic $[\langle (\delta H^a)^2 \rangle \sim \langle (\delta H^b)^2 \rangle]$. Eqs. (1) and (2) then yield $\langle (\delta H^c)^2 \rangle$ as

$$\langle (\delta H^c)^2 \rangle \propto \frac{1}{\cos^2 \theta} \left(\frac{1}{T_1} (\theta) - \frac{(1 + \sin^2 \theta)}{2} \frac{1}{T_1^c} \right).$$
 (3)

Figure 3(c) plots $\langle (\delta H^c)^2 \rangle$ at 1.7 K against H^c , exhibiting a strong suppression approximately as $H^{-1/2}$, as shown by the broken line in the inset. It should be emphasized that $\langle (\delta H^c)^2 \rangle$ at 20 K is independent of H^c , since the angle dependence of $1/T_1$ is well-fitted by Eq. (2); the strong suppression of $\langle (\delta H^c)^2 \rangle$ by H^c is observed only at low temperatures, where FM spin fluctuations are enhanced.

A crucial question is whether such a characteristic feature of the FM fluctuations is related to superconductivity in UCoGe. To answer this question, we investigated the angle-dependent SC Meissner signal at 85 mK with highfrequency ac magnetic susceptibility measurements by observing the tuning frequency of the NMR circuit. When the single-crystal UCoGe undergoes a SC phase transition, χ_{bulk} becomes negative due to the Meissner effect and thus the frequency increases in the SC state. A shift of the tuning frequency was monitored as a function of θ . The angular dependence of H_{c2} in the ac plane, which is determined from the onset of the Meissner signal, is shown in the inset of Fig. 4, since unusual enhancement of H_{c2} along the b axis was reported in a field larger than 4 T [9]. The H_{c2} enhancement is another interesting phenomenon in UCoGe but beyond the scope of this Letter. The angular dependence of H_{c2} is qualitatively the same as in a previous report [9], but the values are different by a factor of 3 from each other, as shown in the main panel of Fig. 4. As pointed out above, this steep angle dependence of H_{c2} cannot be explained at all with the anisotropic Ginzberg-Landau formula, even if the field dependence of m^* is taken into account. In contrast, if H_{c2} is plotted against H^c , as shown in Fig. 3(c), we notice that superconductivity

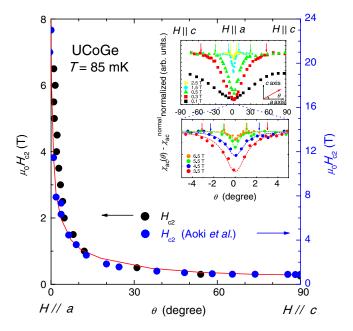


FIG. 4 (color online). Angular dependence of H_{c2} in the ac plane, which is determined by the onset of the Meissner signal. H_{c2} data reported by Aoki $et\ al\ [9]$ are also plotted, which are determined by resistive measurements, and H_{c2} above 16 T was estimated from the linear extrapolation. The red curve in the main panel is the calculation of the angle dependence of H_{c2} based on the spin-triplet A state by taking into account the field dependence of the Ising FM fluctuations shown in the inset of Fig. 3(c). Inset: angular dependences of the Meissner signals measured in various magnetic fields. The arrows denote the onset angles, below which the Meissner signals come out.

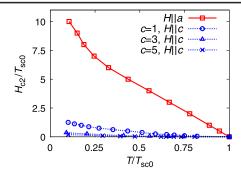


FIG. 5 (color online). Temperature dependence of H_{c2} along the a and c axes calculated with the A state with the parameters of c = 1, 3, and 5.

is observed in this narrow field region where the longitudinal FM spin fluctuations are active. This coincidence strongly suggests that the longitudinal FM spin fluctuations play a crucial role in the superconductivity and the strong suppression of H_{c2} along the c axis is ascribed to the weakening of pairing interactions due to the suppression of the FM fluctuations by H^c .

This scenario is confirmed by theoretical calculations which successfully explain the abovementioned characteristic features of the SC properties. We consider an electron system with Ising FM fluctuations described by the susceptibility

$$\chi_z(q,\Omega_n) \sim [\delta + q^2 + |\Omega_n|/(\nu q)]^{-1},$$
 (4)

where ν is approximately the Fermi velocity. Based on the results in Fig. 3(c), we postulate that $\delta(H^c) \propto [1 + 1]$ $c\sqrt{H^c/H_0^c}$], with a magnetic field $H_0^c \sim 1$ T and a parameter $c \sim O(1)$. It is worth noting that this form for $\delta(H^c)$ is quite different from the ordinary mean-field-like dependence but that an anomalous $\sqrt{H^c}$ dependence is a likely consequence of the semi-metallic-like 5f-band structure in UCoGe. Two spin-triplet SC states coexisting with ferromagnetism have been proposed by Mineev, of the form $d \sim$ $(a_1k_a + ia_2k_b, a_3k_b + ia_4k_a, 0)$ near the Γ point corresponding to point node symmetry (A state) and $d \sim$ $(b_1k_c + ib_2k_ak_bk_c, ib_3k_c + b_4k_ak_bk_c, 0)$ corresponding to horizontal line node symmetry (B state), where a_i and b_i are coefficients [12]. We calculated the angle dependence of H_{c2} by solving the Eliashberg equation for each of the SC states, and the results agree well with the experiments when we use c = 5 for the A state, as shown with the red curve in the main panel of Fig. 4.

The temperature dependence of H_{c2} along the a and c axes was calculated based on the A state with c=1,3, and 5, and the results are shown in Fig. 5. It is found that the qualitative behaviors of H_{c2} are independent of the value of c. Interestingly, the similar anisotropic H_{c2} behavior with the enhancement of H_{c2} along the a axis at low temperatures was actually observed [9]. These agreements strongly support the scenario that the longitudinal FM spin fluctuations in UCoGe mediate the spin-triplet superconductivity

with the A-state symmetry, since the A state can explain the experimental observation consistently but the B state cannot reproduce the experimental results. We stress that the unusually strong angular dependence of H_{c2} is extremely difficult to explain with a mean-field-like $\delta(H^c)$ dependence but may be readily modeled with that deduced from the present experiment.

In conclusion, we demonstrate that a huge anisotropic ratio of H_{c2} cannot be explained by the anisotropic Ginzberg-Landau model, since the conductivity of UCoGe is rather 3D. We found from the angle-resolved NMR measurements that the magnetic fields along the c-axis H^c strongly suppress the critical FM fluctuations with Ising anisotropy and that their suppression is intimately related to the unusual anisotropic properties of the superconductivity. The theoretical calculations based on the experimentally obtained $\delta(H^c)$ dependence explain the strong suppression of H_{c2} along the c axis. Our experimental results and theoretical analysis strongly suggest that the critical FM fluctuations with Ising anisotropy mediate the spin-triplet superconductivity in UCoGe.

The authors thank D.C. Peets, S. Yonezawa, and Y. Maeno for experimental support and valuable discussions and D. Aoki, J. Flouquet, A. de Visser, A. Huxley, H. Harima, and H. Ikeda for valuable discussions. This work was partially supported by Kyoto University LTM Centre, Yukawa Institute, the "Heavy Electrons" Grant-in-Aid for Scientific Research on Innovative Areas (No. 20102006, No. 21102510, No. 20102008, and No. 23102714) from the Ministry of Education, Culture, Sports, Science, and Technology (MEXT) of Japan, a Grant-in-Aid for the Global COE Program "The Next Generation of Physics, Spun from Universality and Emergence" from MEXT of Japan, a Grant-in-Aid for Scientific Research from the Japan Society for Promotion of Science (JSPS), KAKENHI (S) (No. 20224015), and the FIRST program from JSPS.

^{*}t.hattori@scphys.kyoto-u.ac.jp

[†]Present Address: Department of Physics, Graduate School of Science, Hokkaido University, Sapporo 060-0810, Japan.

[‡]Present Address: Graduate School of Science, Tokyo Metropolitan University, Hachioji, Tokyo 192-0397, Japan.

[§]Present Address: Institute for Solid State Physics, University of Tokyo, Kashiwa, Chiba 277-8581, Japan.

^[1] S. S. Saxena, P. Agrwal, A. Ahilan, F. M. Grosche, R. K. W. Haselwimmer, M. J. Steiner, E. Pugh, I. R. Walker, S. R. Julian, P. Monthoux, G. G. Lonzarich, A. Huxley, I. Sheiken, D. Braithwaite, and J. Flouquet, Nature (London) 406, 587 (2000).

^[2] D. Aoki, A. Huxley, E. Ressouche, D. Braithwaite, J. Flouquet, J-P. Brison, E. Lhotel, and C. Paulsen, Nature (London) 413, 613 (2001).

- [3] N. D. Mathur, F. M. Grosche, S. R. Julian, I. R. Walker, D. M. Freye, R. K. W. Haselwimmer, and G. G. Lonzarich, Nature (London) 394, 39 (1998).
- [4] For example, D. Fay and J. Appel, Phys. Rev. B **22**, 3173 (1980).
- [5] N. T. Huy, A. Gasparini, D. E. de Nijs, Y. Huang, J. C. P. Klaasse, T. Gortenmulder, A. de Visser, A. Hamann, T. Görlach, and H. v. Löhneysen, Phys. Rev. Lett. 99, 067006 (2007).
- [6] A. de Visser, N. T. Huy, A. Gasparini, D. E. de Nijs, D. Andreica, C. Baines, and A. Amato, Phys. Rev. Lett. 102, 167003 (2009).
- [7] T. Ohta, T. Hattori, K. Ishida, Y. Nakai, E. Osaki, K. Deguchi, N. K. Sato, and I. Satoh, J. Phys. Soc. Jpn. 79,

- 023707 (2010).
- [8] N.T. Huy, D.E. de Nijs, Y.K. Huang, and A. de Visser, Phys. Rev. Lett. 100, 077002 (2008).
- [9] D. Aoki, T.D. Matsuda, V. Taufour, E. Hassinger, G. Knebel, and J. Flouquet, J. Phys. Soc. Jpn. 78, 113709 (2009).
- [10] Y. Ihara, T. Hattori, K. Ishida, Y. Nakai, E. Osaki, K. Deguchi, N. K. Sato, and I. Satoh, Phys. Rev. Lett. 105, 206403 (2010).
- [11] T. Hattori, Y. Ihara, K. Ishida, Y. Nakai, E. Osaki, K. Deguchi, N. K. Sato, and I. Satoh, J. Phys. Soc. Jpn. 80, SA007 (2011).
- [12] V. P. Mineev, Phys. Rev. B 66, 134504 (2002).